

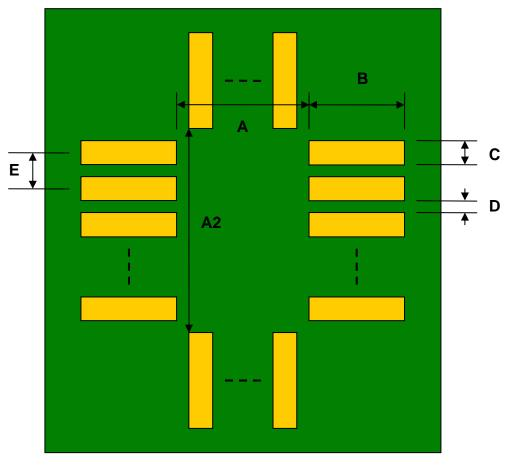
Datasheet revision 1.0

www.Proto-Advantage.com

MLP/MLF-20 to DIP-20 SMT Adapter (0.5 mm pitch, 4 x 4 mm body)

DIMENSIONS						
REF.	mm			inches		
	MIN.	TYP.	MAX.	MIN.	TYP.	MAX.
Α		3.10				
A2		3.10				
В		1.50				
С		0.30				
D		0.20				
Е		0.50				
F					0.300	
G					0.100	
Н					0.025	

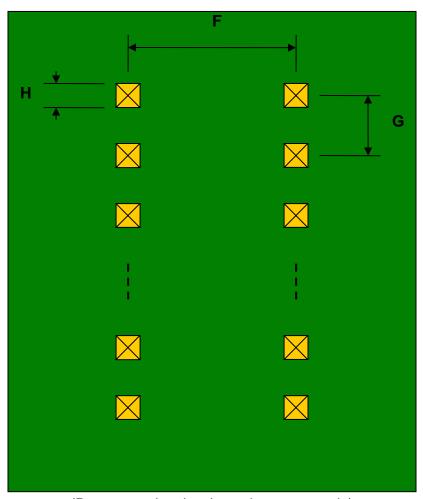
Top View (SMT Footprint)



(Representative drawing only - not to scale)

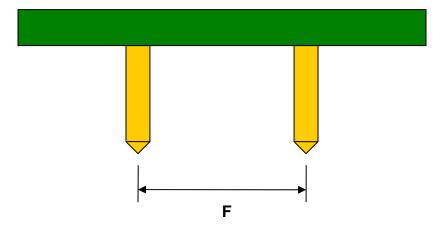


Bottom View (DIP Pins)



(Representative drawing only - not to scale)

Side View (DIP Pins)



(Representative drawing only - not to scale)

